



Certificate of Analysis

Company: Tir Na Nog Edibles LLC Sample ID: Clover Hill Lemon Thyme Gummies Beginning

PO Box 858 Lot: MANU0023-52 Report Date: 4/29/2024

Waitsfield, VT 05673 Matrix: Gummy Date Analyzed: 4/26/2024

Customer ID: 221206-0 Date Sampled: N/A Analyst: 057

Grower License #: MANU0023 Date Received: 4/22/2024 Report ID: C240422BX

Cannabinoid Summary

Cannabinoid Profile	LOQ (mg/g)	Concentration (mg/g)	Weight (%)
CBDVA	0.0005	<loq< th=""><th><loq< th=""></loq<></th></loq<>	<loq< th=""></loq<>
CBDV	0.0012	<loq< th=""><th><loq< th=""></loq<></th></loq<>	<loq< th=""></loq<>
CBDA	0.0008	<loq< th=""><th><loq< th=""></loq<></th></loq<>	<loq< th=""></loq<>
CBGA	0.0008	<loq< th=""><th><loq< th=""></loq<></th></loq<>	<loq< th=""></loq<>
CBG	0.0019	<loq< th=""><th><loq< th=""></loq<></th></loq<>	<loq< th=""></loq<>
CBD	0.0019	<loq< th=""><th><loq< th=""></loq<></th></loq<>	<loq< th=""></loq<>
THCV	0.0021	<loq< th=""><th><loq< th=""></loq<></th></loq<>	<loq< th=""></loq<>
CBN	0.0013	<loq< th=""><th><loq< th=""></loq<></th></loq<>	<loq< th=""></loq<>
Δ9-ΤΗС	0.0020	1.81	0.18
Δ8-ΤΗС	0.0019	<loq< th=""><th><loq< th=""></loq<></th></loq<>	<loq< th=""></loq<>
THC-A	0.0034	<loq< th=""><th><loq< th=""></loq<></th></loq<>	<loq< th=""></loq<>
СВС	0.0024	<loq< th=""><th><loq< th=""></loq<></th></loq<>	<loq< th=""></loq<>
Total THC		1.81	0.18
Total CBD		<loq< th=""><th><loq< th=""></loq<></th></loq<>	<loq< th=""></loq<>
Total Cannabinoids		1.81	0.18

Cannabinoids Methodology: High Performance Liquid Chromatography (HPLC) using PerkinElmer FLEXAR™ with Photo Diode Array Detector (PDA)

Total CBD and total THC are calculated values, to account for assumed decarboxylation from the acid form (THCA or CBDA) to the neutral form, causing weight loss of the acid group. These values are calculated as follows:

LOQ = The lowest quantity that this method can reliably detect. Any cannabinoid that was not detected is assumed to be less than the stated LOQ (<LOQ).

All results reflect dry weight of material, based on % moisture of the sample.

Measurement of Uncertainty (MU): the parameter, associated with the result of a measurement, that characterizes the dispersion of the values that could reasonably be attributed to the particular quantity subject to measurement. $\Delta 9$ -THC MU = $\pm 0.005\%$ Total THC MU = $\pm 0.007\%$

All other cannabinoid MU values are available upon request.

All moisture analysis is determined by loss-on-drying measurement using OHAUS Model MB90 Moisture Content Readers.

This report shall not be reproduced except in full without approval of the laboratory. This is to provide assurance that parts of a report are not taken out of context. Results apply to the *Certified by:* samples as received.

0.18%

Total THC

<LOQ

Total CBD

0.18%

Total Cannabinoids

0.18%

Δ9-ΤΗС

2.780g

Sample Weight

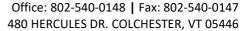
N/A

THC : CBD Ratio



Lube K:M

Luke Emerson Mason (Laboratory Director, Bia Diagnostics)





Summary of Results

Clover Hill Lemon Thyme Gummies Beginning

Prepared for Tir Na Nog Edibles LLC

MANUFACTURER INFO DATE RECEIVED

Tir Na Nog Edibles LLC 4/22/2024

LOT NUMBER DATE ANALYZED

MANU0023-52 4/26/2024

SERVING SIZE REPORT DATE

2.780g 4/29/2024

MATRIX ORIGINAL REPORT ID

Gummy C240422BX

TOTAL CANNABINOIDS

5.02 mg per serving

Cannabinoid Profile	Concentration (mg/g)	Weight (%)
СВС	Not Detected	Not Detected
CBD	Not Detected	Not Detected
CBDA	Not Detected	Not Detected
CBDV	Not Detected	Not Detected
CBDVA	Not Detected	Not Detected
CBG	Not Detected	Not Detected
CBGA	Not Detected	Not Detected
CBN	Not Detected	Not Detected
THC-A	Not Detected	Not Detected
THCV	Not Detected	Not Detected
Δ8-THC	Not Detected	Not Detected
Δ9-THC	1.81	0.18
Total CBD	Not Detected	Not Detected
Total THC	1.81	0.18
Total Cannabinoids	1.81	0.18

TOTAL THC

5.02 mg per serving

TOTAL CBD

Not Detected



Cannabinoids Methodology: High Performance Liquid Chromatography (HPLC) using PerkinElmer FLEXAR™ with Photo Diode Array Detector (PDA)

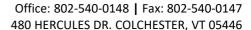
Total CBD and total THC are calculated values.

This is not an official Certificate of Analysis

Not Detected = The lowest quantity that this method can reliably detect. Any cannabinoid that was not detected is assumed to be less than the stated LOQ (<LOQ).

LOQ = The lowest quantity that this method can reliably detect. This report shall not be reproduced except in full without approval of the laboratory. This is to provide assurance that parts of a report are not taken out of context. Results apply to the samples as received.

(802) 540-0148 laboratory@biadiagnostics.com





Certificate of Analysis

Company: Tir Na Nog Edibles LLC Sample ID: Clover Hill Lemon Thyme Gummies End

> PO Box 858 Lot: MANU0023-52 Report Date: 4/29/2024

> Waitsfield, VT 05673 **Date Analyzed: 4/26/2024** Matrix: Gummy

Customer ID: 221206-0 Date Sampled: N/A Analyst: 057

Grower License #: MANU0023 **Date Received: 4/22/2024** Report ID: C240422BZ

Cannabinoid Summary

Cannabinoid Profile	LOQ (mg/g)	Concentration (mg/g)	Weight (%)
CBDVA	0.0005	<loq< th=""><th><loq< th=""></loq<></th></loq<>	<loq< th=""></loq<>
CBDV	0.0012	<loq< th=""><th><loq< th=""></loq<></th></loq<>	<loq< th=""></loq<>
CBDA	0.0008	<loq< th=""><th><loq< th=""></loq<></th></loq<>	<loq< th=""></loq<>
CBGA	0.0008	<loq< th=""><th><loq< th=""></loq<></th></loq<>	<loq< th=""></loq<>
CBG	0.0019	<loq< th=""><th><loq< th=""></loq<></th></loq<>	<loq< th=""></loq<>
CBD	0.0019	<loq< th=""><th><loq< th=""></loq<></th></loq<>	<loq< th=""></loq<>
THCV	0.0021	<loq< th=""><th><loq< th=""></loq<></th></loq<>	<loq< th=""></loq<>
CBN	0.0013	<loq< th=""><th><loq< th=""></loq<></th></loq<>	<loq< th=""></loq<>
Δ9-ΤΗС	0.0020	1.75	0.17
Δ8-ΤΗС	0.0019	<loq< th=""><th><loq< th=""></loq<></th></loq<>	<loq< th=""></loq<>
THC-A	0.0034	<loq< th=""><th><loq< th=""></loq<></th></loq<>	<loq< th=""></loq<>
СВС	0.0024	<loq< th=""><th><loq< th=""></loq<></th></loq<>	<loq< th=""></loq<>
Total THC		1.75	0.17
Total CBD		<loq< th=""><th><loq< th=""></loq<></th></loq<>	<loq< th=""></loq<>
Total Cannabinoids		1.75	0.17

Cannabinoids Methodology: High Performance Liquid Chromatography (HPLC) using PerkinElmer FLEXAR™ with Photo Diode Array Detector (PDA)

Total CBD and total THC are calculated values, to account for assumed decarboxylation from the acid form (THCA or CBDA) to the neutral form, causing weight loss of the acid group. These values are calculated as follows:

Total CBD = (CBDA x 0.877) + CBD Total THC = (THCA x 0.877) + $\Delta 9$ -THC Ratio of Total CBD: Total THC Reagent Blanks: < LOQs for all analytes

LOQ = The lowest quantity that this method can reliably detect. Any cannabinoid that was not detected is assumed to be less than the stated LOQ (<LOQ).

All results reflect dry weight of material, based on % moisture of the sample.

Measurement of Uncertainty (MU): the parameter, associated with the result of a measurement, that characterizes the dispersion of the values that could reasonably be attributed to the particular quantity subject to measurement. $\Delta 9$ -THC MU = ±0.005% Total THC MU = ±0.007%

All other cannabinoid MU values are available upon request.

All moisture analysis is determined by loss-on-drying measurement using OHAUS Model MB90 Moisture Content Readers.

This report shall not be reproduced except in full without approval of the laboratory. This is to provide assurance that parts of a report are not taken out of context. Results apply to the Certified by: samples as received.

0.17%

Total THC

<LOQ

Total CBD

0.17%

Total **Cannabinoids** 0.17%

Δ9-ΤΗС

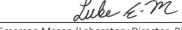
2.739g

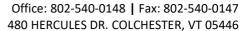
Sample Weight

N/A

THC: CBD Ratio









Summary of Results

Clover Hill Lemon Thyme Gummies End

Prepared for Tir Na Nog Edibles LLC

MANUFACTURER INFO DATE RECEIVED

Tir Na Nog Edibles LLC 4/22/2024

LOT NUMBER DATE ANALYZED

MANU0023-52 4/26/2024

SERVING SIZE REPORT DATE

2.739g 4/29/2024

MATRIX ORIGINAL REPORT ID

Gummy C240422BZ

TOTAL CANNABING)IC)S
-----------------	-----	----

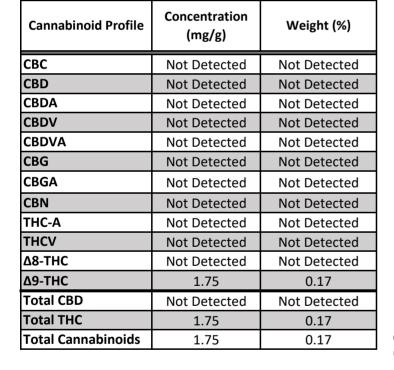
4.78 mg per serving

10	IAL	IHC
4	70	

4.78 mg per serving

TOTAL CBD

Not Detected





Cannabinoids Methodology: High Performance Liquid Chromatography (HPLC) using PerkinElmer FLEXAR™ with Photo Diode Array Detector (PDA)

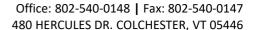
Total CBD and total THC are calculated values.

This is not an official Certificate of Analysis

Not Detected = The lowest quantity that this method can reliably detect. Any cannabinoid that was not detected is assumed to be less than the stated LOQ (<LOQ).

LOQ = The lowest quantity that this method can reliably detect. This report shall not be reproduced except in full without approval of the laboratory. This is to provide assurance that parts of a report are not taken out of context. Results apply to the samples as received.

(802) 540-0148 laboratory@biadiagnostics.com





Certificate of Analysis

Company: Tir Na Nog Edibles LLC Sample ID: Clover Hill Lemon Thyme Gummies Middle

PO Box 858 Lot: MANU0023-52 Report Date: 4/29/2024

Waitsfield, VT 05673 Matrix: Gummy Date Analyzed: 4/26/2024

Customer ID: 221206-0 Date Sampled: N/A Analyst: 057

Grower License #: MANU0023 Date Received: 4/22/2024 Report ID: C240422BY

Cannabinoid Summary

Cannabinoid Profile	LOQ (mg/g)	Concentration (mg/g)	Weight (%)
CBDVA	0.0005	<loq< th=""><th><loq< th=""></loq<></th></loq<>	<loq< th=""></loq<>
CBDV	0.0012	<loq< th=""><th><loq< th=""></loq<></th></loq<>	<loq< th=""></loq<>
CBDA	0.0008	<loq< th=""><th><loq< th=""></loq<></th></loq<>	<loq< th=""></loq<>
CBGA	0.0008	<loq< th=""><th><loq< th=""></loq<></th></loq<>	<loq< th=""></loq<>
CBG	0.0019	<loq< th=""><th><loq< th=""></loq<></th></loq<>	<loq< th=""></loq<>
CBD	0.0019	<loq< th=""><th><loq< th=""></loq<></th></loq<>	<loq< th=""></loq<>
THCV	0.0021	<loq< th=""><th><loq< th=""></loq<></th></loq<>	<loq< th=""></loq<>
CBN	0.0013	<loq< th=""><th><loq< th=""></loq<></th></loq<>	<loq< th=""></loq<>
Δ9-ΤΗС	0.0020	1.78	0.18
Δ8-ΤΗС	0.0019	<loq< th=""><th><loq< th=""></loq<></th></loq<>	<loq< th=""></loq<>
THC-A	0.0034	<loq< th=""><th><loq< th=""></loq<></th></loq<>	<loq< th=""></loq<>
СВС	0.0024	<loq< th=""><th><loq< th=""></loq<></th></loq<>	<loq< th=""></loq<>
Total THC		1.78	0.18
Total CBD		<loq< th=""><th><loq< th=""></loq<></th></loq<>	<loq< th=""></loq<>
Total Cannabinoids		1.78	0.18

Cannabinoids Methodology: High Performance Liquid Chromatography (HPLC) using PerkinElmer FLEXAR™ with Photo Diode Array Detector (PDA)

Total CBD and total THC are calculated values, to account for assumed decarboxylation from the acid form (THCA or CBDA) to the neutral form, causing weight loss of the acid group. These values are calculated as follows:

LOQ = The lowest quantity that this method can reliably detect. Any cannabinoid that was not detected is assumed to be less than the stated LOQ (<LOQ).

All results reflect dry weight of material, based on % moisture of the sample.

Measurement of Uncertainty (MU): the parameter, associated with the result of a measurement, that characterizes the dispersion of the values that could reasonably be attributed to the particular quantity subject to measurement. $\Delta 9$ -THC MU = $\pm 0.005\%$ Total THC MU = $\pm 0.007\%$

All other cannabinoid MU values are available upon request.

All moisture analysis is determined by loss-on-drying measurement using OHAUS Model MB90 Moisture Content Readers.

This report shall not be reproduced except in full without approval of the laboratory. This is to provide assurance that parts of a report are not taken out of context. Results apply to the *Certified by:* samples as received.

0.18%

Total THC

<LOQ

Total CBD

0.18%

Total Cannabinoids

0.18%

Δ9-ΤΗС

2.824g

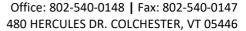
Sample Weight

N/A

THC : CBD Ratio



Luke Emerson Mason (Laboratory Director, Bia Diagnostics)





Summary of Results

Clover Hill Lemon Thyme Gummies Middle

Prepared for Tir Na Nog Edibles LLC

MANUFACTURER INFO DATE RECEIVED

Tir Na Nog Edibles LLC 4/22/2024

LOT NUMBER DATE ANALYZED

MANU0023-52 4/26/2024

SERVING SIZE REPORT DATE

2.824g 4/29/2024

MATRIX ORIGINAL REPORT ID

Gummy C240422BY

OIDS
OID

5.01 mg per serving

Cannabinoid Profile	Concentration (mg/g)	Weight (%)
СВС	Not Detected	Not Detected
CBD	Not Detected	Not Detected
CBDA	Not Detected	Not Detected
CBDV	Not Detected	Not Detected
CBDVA	Not Detected	Not Detected
CBG	Not Detected	Not Detected
CBGA	Not Detected	Not Detected
CBN	Not Detected	Not Detected
THC-A	Not Detected	Not Detected
THCV	Not Detected	Not Detected
Δ8-THC	Not Detected	Not Detected
Δ9-THC	1.78	0.18
Total CBD	Not Detected	Not Detected
Total THC	1.78	0.18

TOTAL THC

5.01 mg per serving

TOTAL CBD

Not Detected



Cannabinoids Methodology: High Performance Liquid Chromatography (HPLC) using PerkinElmer FLEXAR™ with Photo Diode Array Detector (PDA)

Total CBD and total THC are calculated values.

This is not an official Certificate of Analysis

1.78

Total Cannabinoids

Not Detected = The lowest quantity that this method can reliably detect. Any cannabinoid that was not detected is assumed to be less than the stated LOQ (<LOQ).

LOQ = The lowest quantity that this method can reliably detect. This report shall not be reproduced except in full without approval of the laboratory. This is to provide assurance that parts of a report are not taken out of context. Results apply to the samples as received.

(802) 540-0148 laboratory@biadiagnostics.com

0.18